DTTA FAQ

What is the Duty Travel and Training Allowance (DTTA)?	2
What can the DTTA be used for?	2
Can I use the DTTA funds to go on a longer mission?	3
When can JPO/SARCs use the DTTA?	3
How to request to avail of the DTTA?	3
What do the DTTA funds cover?	4
Where can I find the training forms?	4
What is the Daily subsistence allowance (DSA)?	5
What are terminal expenses?	5
What happens if the training course is more expensive than the available budget?	5
Do I need a Laissez-Passer?	6
How do I proceed?	6
Can I purchase my own ticket on-line and ask for a reimbursement later (self-ticket)?	7
What about training fees?	7
Can I take online courses?	8
How do I raise a travel request in UMOJA?	8
What else is required in order to travel?	8
Few tips	8
Work start date/time	8
Itinerary details	9
Entering Deductions	10
Advance payment mode	11
Ticket to be provided by	11
Estimated costs	12
Cost Assignment	13
Final Action	13
Expense report	14
Reimbursement of the Training Fees for online training	15

What is the Duty Travel and Training Allowance (DTTA)?

The DTTA is an amount which is provided to all JPOs/SARCs in order to strengthen and further develop the JPO/SARC's knowledge and skills relevant to the assignment, and thus to enhance JPO/SARCs' performance during their assignment. The amount varies by donor country.

What can the DTTA be used for?

The DTTA can be used for external training courses at different institutions or universities, whether those have to be attended in person or on-line, as well as to participate in official missions related to the tasks performed by JPO/SARC during his/her assignment. The JPO Programme Office will not entertain requests for courses that are unrelated to the tasks performed by the JPO/SARC.

As a general rule, the DTTA should not be used for language and computer training in view of the fact that these types of training are a prerequisite for selection prior to the JPO/SARC assignment. However, in specific circumstances when the use of the language is required by the Terms of Reference, and with approval of their supervisor, the use of DTTA for language and computer courses can be exceptionally authorized if deemed necessary for the performance of their duties and if language training cannot otherwise be provided free of charge.

The DTTA cannot be used to obtain a Degree.

Do I have to avail of annual leave for those days I am taking for training?

The use of DTTA through the signature of the P.138 form, qualifies the training days as official business. In line with that, whether you are travelling for the training, or you are taking the training online, you are not required to take annual leave days.

What is the maximum length of a training course that I could take?

While there are no specific limitations in terms of days you can take for training, some offices might have some limitations for all their staff members for training that takes place at external institutions; in these circumstances, you might be required to take up a combination of official business and annual leave days.

When it comes to long training, the discussion with your supervisor and your office is absolutely necessary.

Can I use the DTTA funds to go on a longer mission?

The DTTA can also be used for a period of Temporary Duty Assignment (TDY) for a maximum of 90 days.

As for every day of official business travel staff members are entitled to DSA, depending on how many days the TDY will be for, the DTTA funds might or might not be sufficient. In case they do not, you can either negotiate with the receiving office to fund part of the travel, or you will have to bear the exceeding costs.

If the mission is expected to last longer than two weeks, it is necessary to provide detailed terms of reference indicating the tasks to be performed during the mission.

When can JPO/SARCs use the DTTA?

The DTTA is to be utilized throughout the assignment and no later than 1 month before the end of the contract (COB). Applications should be submitted to the JPO/SARC Programme at least 21 days before the beginning of the course or the date of the travel and in any case no later than 3 months before the end of the JPO's or SARC's contract to allow proper processing.

The unspent amount from each year of contract can be carried over to the following year.

JPO/SARCs cannot use in advance the DTTA funds that they are expected to receive the following year.

How to request to avail of the DTTA?

The use of the DTTA funds must be requested each time for each training course or mission through the submission of the fully signed **P.138 form** in consultation with the JPO/SARC's direct supervisor and the director of the Division or the Head of the Office where the JPO/SARC is serving. The form will have to be signed by both the JPO/SARC supervisor and the director of the division and forwarded to our office for review and approval.

Part IV of the P.138 form should be kept blank at the time of requesting approval for the training. That part will have to be filled only upon completion of the training.

Applications should be submitted to the JPO/SARC Programme at least 21 days before the beginning of the course or the date of the travel.

If the DTTA is used for a mission longer than two weeks, in addition to the signed P.138 form, it is required to provide the JPO/SARC Programme office with a detailed Terms of Reference indicating the activities to be conducted during the mission.

JPOs/SARCs are required to indicate in the P.138 form the specific amounts that are requested. The DSA rates are available on the ICSC website http://icsc.un.org/rootindex.asp.

What do the DTTA funds cover?

The DTTA can be used to cover, when applicable

- 1) Training fees
- 2) Transportation expenses (air/rail/bus tickets)
- 3) Daily subsistence allowance (DSA)
- 4) Terminal Expenses
- 5) Other miscellaneous expenses (visa/training material).

Does the DTTA cover business class travel?

In line with the provisions of 4.3 (d) of ST/Al2013/3, ..."the standard of accommodation for travel on training shall be economy class". As the DTTA is a budget allocated to JPOs and SARCs for the purpose of training, all JPOs travel with the training budget has to be undertaken always on economy class, whether the travel is aiming at participating at a course at an institution, or whether a different kind of mission or temporary duty assignment.

Where can I find the training forms?

Training forms are regularly circulated

What is the amount of my training funds?

Duty-related Training and Travel Allocation (DTTA) - Reference Table

Travel/Training funds in US \$					
Donor	Field	HQ	Donor	Field	HQ
Austria	3,000	1,800	Kuwait	4,000	4,000
Bahrain	3,000	3,000	Luxembourg	3,000	3,000
Belgium	3,000	3,000	Netherlands	4,000	4,000
China	4,000	4,000	Norway	4,000	4,000
Denmark	4,000	4,000	Russia	4,000	4,000
Estonia	4,000	4,000	Qatar	4,000	4,000
Finland	4,000	4,000	Russia	4,000	4,000
France	3,000	3,000	Saudi Arabia	4,000	4,000
Germany	4,000	4,000	Singapore	4,000	4,000
Hungary	3,000	3,000	Spain	3,000*	3,000*
Iceland	4,000	4,000	Sweden	4,000	4,000
Italy	3,000	3,000	Switzerland	5,000	5,000
Japan	3,000	3,000	United Arab Emirates	4,000	4,000
Kazakhstan	4,000	4,000	United Kingdom	5,000	5,000
Korea	5,000	5,000	United States	3,000	3,000

^{*}As of 01/03/2023. \$2500 before then

How do I know how much of my training budget is left?

There is not an easy way to do that. You will have to keep track of your training budget that you have used through the amounts that are reflected in your P.138 forms as well as in Umoja when travel is involved. The JPO team can help you to verify the precise amount spent.

What is the Daily subsistence allowance (DSA)?

The Daily subsistence allowance (DSA) is an allowance which is intended to account for lodging, meals, gratuities and other expenses of United Nations travellers. The International Civil Service Commission (ICSC) issues a monthly list of rates for different locations around the world

DSA rates are public and can be viewed on the International Civil Service Commission (ICSC) website

https://icsc.un.org/

Note that the UN does not reimburse hotels based on receipts. DSA are supposed to cover for any expense which you will undertake for official business.

The payment of DSA is advanced to staff members provided that a travel request is processed in UMOJA and approved by Travel Section at least one week before the actual departure day.

For last minute official business travels that were approved on an exceptional basis, the DSA is released only upon approval of the expense report.

Any unforeseen change in DSA entitlement during the trip (i.e additional layovers, or shortened trips) shall be reflected in the expense report, and a DSA adjustment will take place accordingly

Note that you are not entitled to DSA for a night that is spent on board of a plane!!

What are terminal expenses?

Terminal expenditures are all expenditures for transportation between the closest airport or other point of arrival or departure and the hotel or other place of dwelling, including transfer of accompanied baggage and other incidental charges. For New York, the amounts to be reimbursed for each such trip are \$78. For all other duty stations, the amounts to be reimbursed for each trip are \$47 unless transportation is provided for free.

What happens if the training course is more expensive than the available budget?

If your available budget does not allow the payments in full of the expenses related to the training, and you still want to attend the course, you will have to bear the difference at your own expenses.

At the end of a travel request and an expense report UMOJA will display the total amount required for the trip. The amount will have to be within your available training budget.

Please note that while the system will not block the approval of the travel request, the amount will have to be either manually modified before the approval, or manually recovered if approved.

Do I need a Laissez-Passer?

Every UN staff member travelling on official business to a country different then the staff member's duty station, therefore including travels for training purposes, regardless the destination and the nationality, requires a UN Laissez-Passer. You can apply to obtain one by filling the necessary form

https://iseek-newyork.un.org/webpgdept593 52

TTS requires 5 business days from the date a duly completed and certified application form is submitted to process the issuance of a UN travel document.

For express processing of Laissez-Passer in less than five business days a fee of US\$30 will be charged to the traveller's department.

In case this is applicable, the amount will also be deducted from your training budget.

What happens to the visa fees if I need a visa to travel on training?

The DTTA can also cover applicable visa fees, since travelling on training is considered official business.

Please, be reminded that all official business trips to the United States require travelling with a G4 visa!!

If you are based outside the US, make sure you take into consideration the necessary time to issue a US visa when you are planning a mission or a training in New York (or elsewhere in the US).

How do I proceed?

Once the approval for a specific training course with the relevant signed P.138 form is received, JPOs/SARCs are authorized to use the DTTA amount as indicated in the form.

- 1) If attending the training course does not require travelling, JPOs/SARCs can proceed with the payment of the training fees, if applicable, and attend the training.
- 2) If the training course requires travel, JPOs/SARCs can contact the UN authorized travel agencies (AMEX or OTHERS) to pre-book a travel. Please enquire with the colleagues in your office which is the actual practice or check with the JPO/SARC Programme office.
 - Once the UN provider indicates an estimate of the travel, an official business travel request has to be raised in Umoja.

THE TRAVEL REQUEST IN UMOJA HAS TO BE APPROVED BEFORE TRAVELLING, REGARDLESS OF WHO PURCHASES THE TICKET

Please note that even if the training course takes place in the same city but at a different institution, a Travel request will have to be raised for insurance purposes.

The only time when the travel authorization is not needed is for online courses.

Can I purchase my own ticket on-line and ask for a reimbursement later (self-ticket)?

- 1) Self-tickets are allowed for travels below 1000 USD but need to be preapproved. Please contact our Office before purchasing any ticket!!;
- 2) Different duty stations developed different procedures.
 - The common line is that a maximum reimbursable amount of the ticket of the official itinerary has to be determined by the local travel section. This is done only through the approval of the Travel request.
 - For tickets issued in New York, a screenshot or a pdf document of the travel searching engine with the price of the ticket of the official itinerary (without any personal deviation!!!!) has to be attached in the UMOJA.
 - If the ticket is issued in other duty stations, you will have to enquire with your office about the local procedure. Very likely, you will be requested to contact the local travel agency provider and ask for a quotation. The quotation will determine the maximum reimbursable amount, which is based on the official itinerary only, and will be uploaded in the travel request in UMOJA.
- 3) A request for self-ticket cannot be done retroactively.;
- 4) Self-tickets are not possible on the routes New York-Boston and New York-Washington DC;
- 5) DO NOT PURCHASE YOUR TICKETS BEFORE THE TRAVEL REQUEST IS APPROVED.

What about training fees?

TRAINING FEES WILL ONLY BE REIMBURSED AFTER THE TRAINING IS COMPLETED.

This means that you will have to cover all trainings costs in advance.

If the training requires travelling, you will be required to indicate in the travel request the total amount of the training fees under "other costs" in the actual currency.

Can I take online courses?

Yes, courses can also be taken online. If the training does not require travelling, a travel request in Umoja will not be required. You will still have to submit the P.138 **BEFORE TAKING THE COURSE**. You will be required to pay in advance the training.

As no travel request is being processed, a manual claim will have to be processed to be reimbursed (see page 12).

How do I raise a travel request in UMOJA?

The job aid is available at https://umoja.un.org/sites/umoja.un.org/files/ess-create official travel including self-ticket 2018-09-12.pdf

What else is required in order to travel?

There are two types of additional clearances that ARE COMPULSORY to obtain before leaving REGARDLESS YOUR DESTINATION:

- Medical Clearance
- Security Clearance
- a) Medical Clearance It is issued by Medical Divisions. You will receive a notification via email as soon as you submit your travel request. You will be requested to complete a Travel Health Questionnaire (Form MS.4); Go to the Medical Portal (https://medical.un.org) and login with your UniteID. In the My Work section, complete the form "MS.4 Travel Health Questionnaire" that will appear in green. Accurate and detailed completion of the MS.4 will assist in rapid turnaround of your clearance.

For official travel in some countries you might be required to take specific vaccinations

b) Security Clearance – It is issued by DSS. If you do not submit the request, you will receive a notification that says that your request has failed. In order to obtain the security clearance, go to the DSS website and fill the required information.
https://trip.dss.un.org/dssweb/WelcometoUNDSS/tabid/105/Default.aspx?returnurl=%2fdssweb%2f

Obtaining both clearances has also insurance-related consequences!!

Few tips

Work start date/time

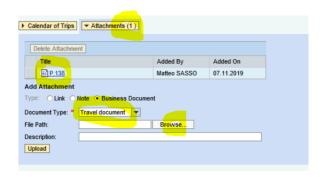
Indicate the date and time when the course or the mission starts and ends AT THE DESTINATION!!!!!.

\

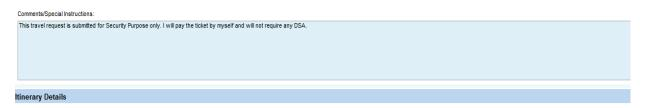


Attachments

Any travel request has to include as an attachment the P.138 form, signed by the JPO/SARC Programme. If you are travelling at no expenses of the Organization (0 cost) you will have to add the approval from your supervisor and some documentations indicating the work date of the seminar, conference, course that you are going to attend.



Itinerary details



Please specify ONLY the official itinerary here. Connecting points or stopover(s), if any, should not be included except when a forced overnight is required to re the destination or there is a change in mode of transportation. Personal deviation details, if any, should be clearly indicated in screen #6.



- a) Make sure that in this part you only indicate the **OFFICIAL ITINERARY**. The official itinerary is the shortest time that enables you to arrive before the work start-date and time. It normally means to arrive the day before, and to leave the day after, unless the first day or the last day are not worked in full.
- b) Further to that in Comment Section, you will be requested to indicate the personal deviation (if applicable) and what the details of the deviation are going to be. indicate the date when you leave and when you return
- c) Make sure you indicate both legs of the travel (e.g. Geneva-Florence and Florence-Geneva)

d) If you are claiming DSA, make sure you indicate it in the first leg of the itinerary in the drop-down menu under Applicable Subsistence. In the second leg you will have to select "DSA not payable"

Personal Deviation

The system gives you the possibility to request a personal deviation to the actual official itinerary.


A personal deviation is applicable when a traveller for whatever reason decides to request an itinerary which differs from the one that the UN would book for the official business, (i.e when some additional annual leave days are added before returning to the duty station)

When clicking on the personal deviation, a comment field will open. You will be required to indicate there your requested itinerary (dates and itinerary).

Note that requesting to spend a weekend at the place of the official business is still considered a personal deviation!!!

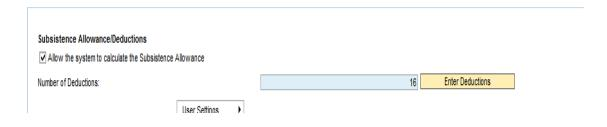


The system also generates a warning informing that any additional expenses linked to the personal deviation has to be borne by the traveller!!



Entering Deductions

Make sure you double check the deductions in DSA that are applicable to this specific trip. You will have to option to select No DSA only clicking on "Allow the system in calculate the Subsistence Allowance". If accommodation or meals are provided, make sure you enter the applicable deductions. Make sure the total amount remains within your available budget.



Advance payment mode

MAKE SURE YOU CLICK ON TRAVEL ADVANCE REQUESTED

Travel advance requested: *	User Settings •		
Advances:	Display Quick Help	638.00 United States Dollar	Enter Advances
Advance Payment Mode: *	More Field Help	● EFT ○ UNDP ○ Cheque ○ Cash ○ Other	
Bank Account Selection: *		UBS AG-********440B-USD	

SELECT "EFT" FOR ALL YOUR DTTA RELATED TRAVEL REQUESTS!!!!!



Ticket to be provided by

Indicate commercial provider!!! Self-tickets are only authorized when the amount of the ticket is below 1000 USD.

Class of Travel

In line with the provisions of 4.3 (d) of ST/Al2013/3, ..." the standard of accommodation for travel on training shall be economy class". As the DTTA is a budget allocated to JPOs and SARCs for the purpose of training, all JPOs travel with the training budget has to be undertaken on economy class, whether the travel is aiming at participating at a course at an institution, or whether a different kind of mission or temporary duty assignment.

For this reason, when creating a travel request, the option to be selected for the request for a voluntary downgrade is always "no".

Is a voluntary downgrade of entitled class of service requested?: *	○ Ye <mark>s</mark>	⊙ No
Has authorization to a higher standard of accommodation been granted on exceptional basis? If yes, please attach signed approval form.: *	○Yes	○ No
Is the Traveller a member of an organ or subsidiary organ of the UN subject to the standard of accommodation under ST/SGB107/Rev.6?:	○Yes	⊙ No
Is any other U.N. travel taken in conjunction with this travel?: *	○ Yes	○ No
Justification for not submitting the travel request 21 calendar days in advance of the anticipated departure date:		

Estimated costs



Make sure you click on the estimated cost and indicate the price of the ticket!!!!!

Also have the system calculating the Terminal expenses for you.

TRAINING FEES WILL HAVE TO BE INDICATED AS "OTHER COSTS".

In case any of the elements are not applicable, just do not indicate it.

All expenses will have to be reflected in the currency used for the actual payment.

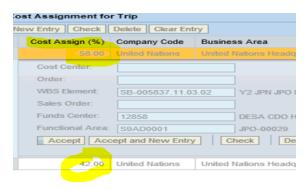
Please try to indicate the price of the ticket **as accurately as possible**. The Travel request obligates the funds you indicated in the system. If you request to obligate more than what you need, you will

not be able to use the funds until the obligation is liquidated, which normally happens when travel claims receive the invoice from the UN authorized travel agency few months after you submit your expense report.

Cost Assignment

By default, the cost assignment for the training will be your training budget. If your office decides to sponsor the training, you will have to request the finance section of your department to provide you with their own cost centre and manually change it in the travel request.

If your office or another office offers to fund some of the travel expenses, you will have to enter two different cost centres and split the total amount by percentage, like in the example below.

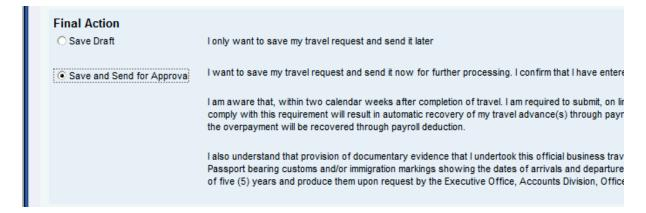


Your DTTA cost centre Fund is **32JPO/SARC.**

If you submit your request with only a different cost centre, our office will not be able to see or approve the TA.

Final Action

Make sure you click on Save and Send for Approval!!!!! Otherwise the submit button will not pop up.



Expense report

Once the travel has been completed, an expense report will have to be created in UMOJA within 14 days from the day of the return to reflect the expenses related to your travel (e.g. ticket, DSA, terminal expenses, training fees).

THE EXPENSE REPORT HAS TO BE CREATED FROM THE SAME TRAVEL AUTHORIZATION WHICH ORIGINATED THE EXPENSE REPORT ITSELF. If you do not do that, the system will automatically recover what was advanced to you.

Make sure that you highlight your travel, so the line turns into orange, as per below!!

Then you can click on "Create expense report".

If you don't highlight the travel, the system will create a stand-alone expense report delinked from any travel request.



Make sure to attach in the expense report, if applicable:

- 1) Boarding passes or train ticket (not the itinerary!!!)
- 2) Training completion certificate
- 3) Receipts of training fees payment
- 4) Duly signed P.138 in all parts!!! This include part IV, which has to be filled on the page where all the signatures are, as well as the P.138A (part 2) Evaluation of the Training.
- 5) If you were authorized to purchase your own ticket, the receipt of the payment

Part IV: Applican	t Certification of Successful Com	pletion				
This certified that I have successfully completed the staff development activity described above.						
Attached are:	Certificate of successful completion	Participant Evaluation Form	Form F.10 with receipts			
Signature:	-	Date				
Impact of the training (to	Impact of the training (to be filled when the staff member certifies their completion of training)					
	A**					
			•			
-						
		•				

Training fees cannot be advanced. They will be reimbursed to you only when Claims Unit approves your expense report.

Reimbursement of the Training Fees for online trainings

Online training courses have to be requested through the submission of the P.138. However, as a travel is not involved, you will not have to create any document in UMOJA. Upon the completion of your training, you will be required to submit via e-mail to the JPO/SARC Programme:

- 1) A signed F10 form (please sign it with your electronic signature as per the UN guidelines); https://iseek-newyork.un.org/content/f10-claim-form;
- 2) A fully signed P.138 form, which shall include all signatures from your office, as well as the JPO/SARC Programme. You will be required to fill part IV (evaluation of the training)
- 3) A fully completed P.138A form;
- 4) the actual receipts of the payments upon completion of the course (bank or credit card statement), as Claims needs to see in what currency the training fees were paid;
- 5) Certificate of successful completion of the course;

THE REIMBURSEMENT OF THE FEES IS PROCESSED BY US AND TRAVEL CLAIMS SECTION AND CAN TAKE UP TO THREE MONTHS